

AMSTERDAM UNIVERSITY OF APPLIED SCIENCES

Corporate presentation 2018







PROFILE










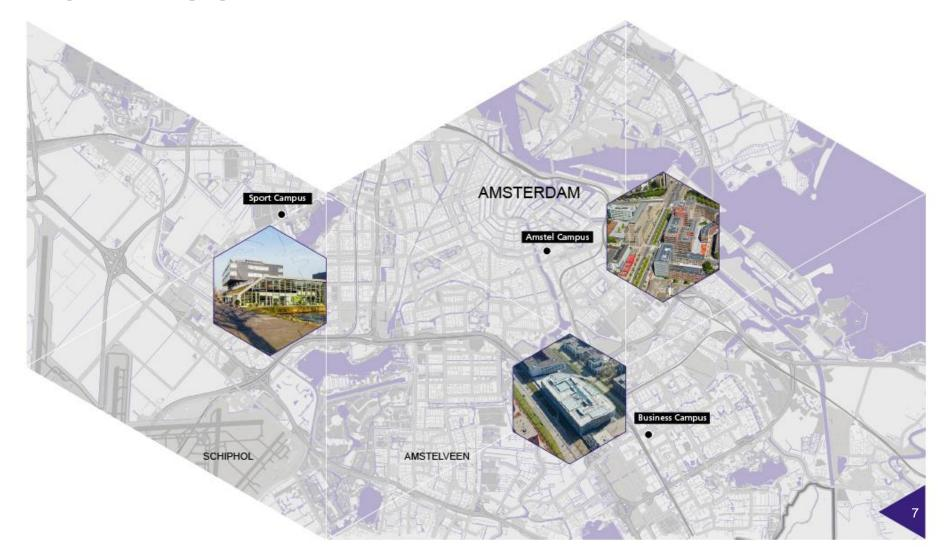




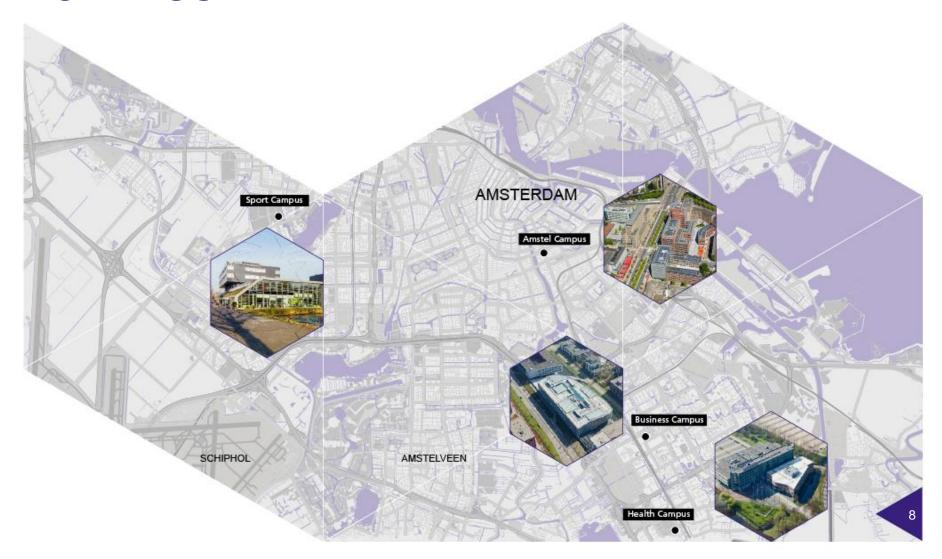






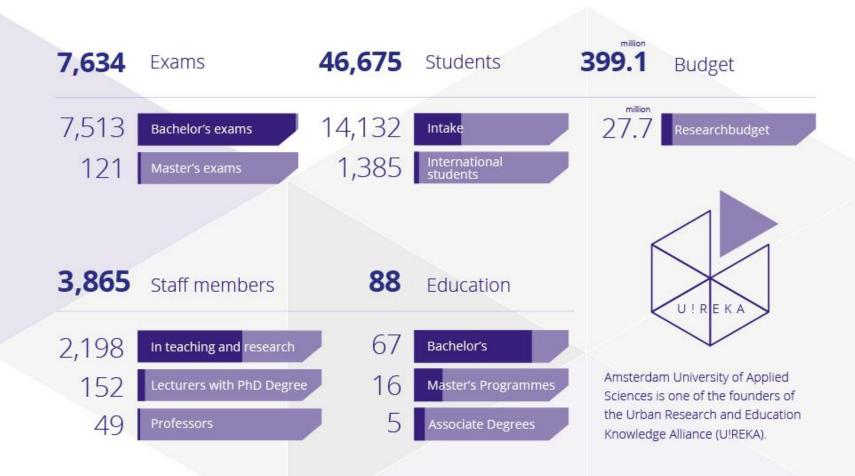








FACTS & FIGURES







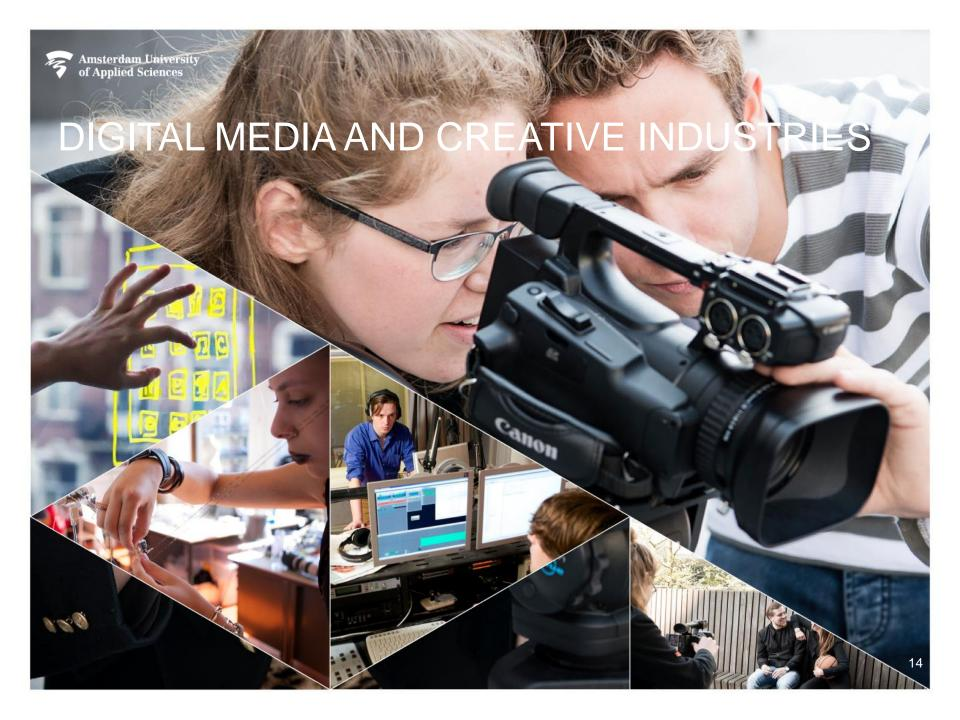
FACTS & FIGURES






























INTERNATIONALISATION

3%
INTERNATIONAL STUDENTS

75

REFUGEE STUDENTS STUDYING AT THE AUAS WITH A FOUNDATION FOR REFUGEE STUDENTS (UAF) GRANT PROGRAMMES 3 MASTER'S

103

SUMMER SCHOOL STUDENTS **EXCHANGE PROGRAMMES**

Erasmus+



STUDY SUCCESS

62%

WHO COMPLETE THEIR FIRST YEAR WILL GRADUATE

STUDENTTEVREDENHEID


74%

IN 2016 WERE (VERY) SATISFIED WITH THEIR DEGREE PROGRAMME 86%

OF GRADUATES HAS A JOB WITHIN **THREE** MONTHS


2%

BELOW THE NATIONAL AVERAGE



RESEARCH

DECEARCH CTAFF N	LINADEDC			
RESEARCH STAFF N	2014 2014	2015	2016	2017
PROFESSORS	41	49	47	49
LECTURER- RESEARCHER	RS 277	310	303	326
PHD CANDIE	DATES 78	81	87	86
TOTAL	396	441	437	437




PRIORITY AREAS FOR RESEARCH

Urban Management

Urban Technologies

Urban Vitality



Urban Education

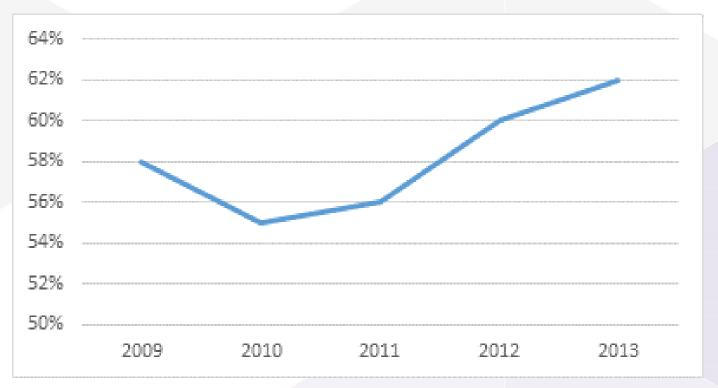
Amsterdam Creative Industries

Entrepreneurship



Study success

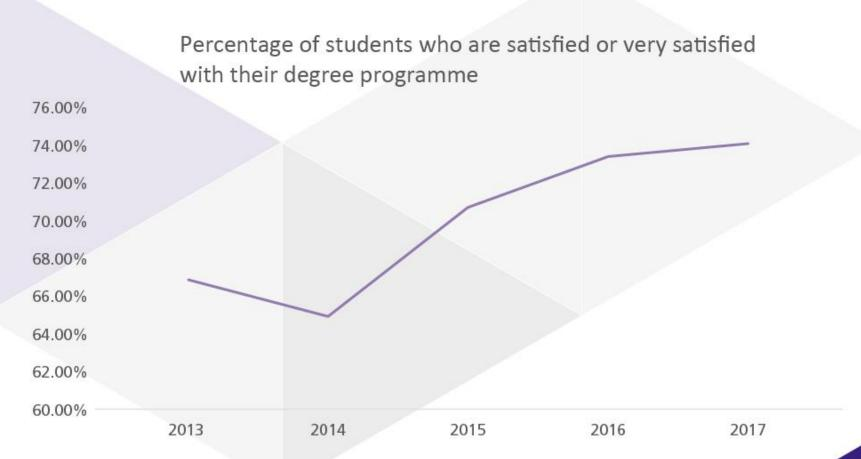
Main phase study succes after four years



Source: HvAdata, based on SIS data Reference date: 31 August 2017 Year is starting date of the main phase



Student satisfaction





STUDENTS PER FACULTY, 2017

